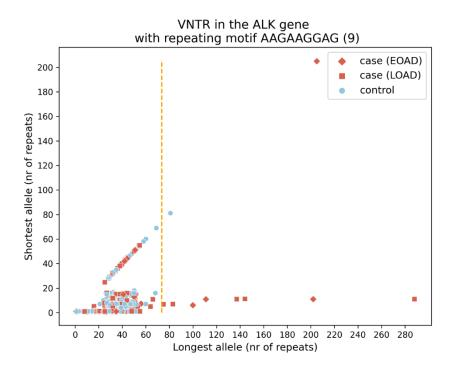
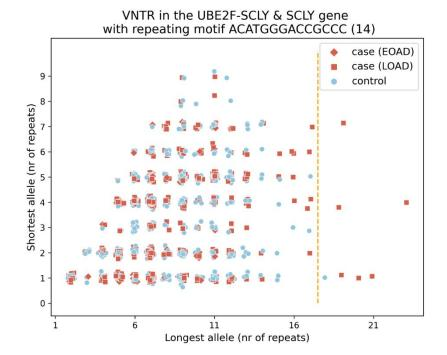


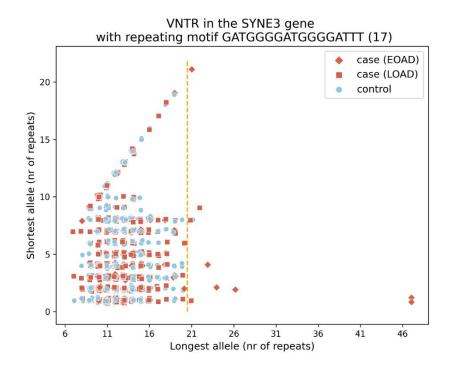
Supplementary Figure 5a: Detected VNTR with c = 0.5 as outlier boundary constant.



Supplementary Figure 5b: Detected VNTR with c = 1.5 as outlier boundary constant.



Supplementary Figure 5c: Detected VNTR with c = 2.0 as outlier boundary constant.



Supplementary Figure 5d: Detected VNTR with c = 2.5 as outlier boundary constant.