

Delft University of Technology

Effect of Halide Anions on Electrochemical CO_2 Reduction in Non-Aqueous Choline Solutions using Ag and Au Electrodes

Farahmandazad, Hengameh; Asperti, Simone; Kortlever, Ruud; Goetheer, Earl; de Jong, Wiebren

DOI 10.1002/open.202400166

Publication date 2024 **Document Version** Final published version

Published in ChemistryOpen

Citation (APA)

Farahmandazad, H., Asperti, S., Kortlever, R., Goetheer, E., & de Jong, W. (2024). Effect of Halide Anions on Electrochemical CO Reduction in Non-Aqueous Choline Solutions using Ag and Au Electrodes. *ChemistryOpen*, *13*(11)², Article e202400166. https://doi.org/10.1002/open.202400166

Important note

To cite this publication, please use the final published version (if applicable). Please check the document version above.

Copyright Other than for strictly personal use, it is not permitted to download, forward or distribute the text or part of it, without the consent of the author(s) and/or copyright holder(s), unless the work is under an open content license such as Creative Commons.

Takedown policy

Please contact us and provide details if you believe this document breaches copyrights. We will remove access to the work immediately and investigate your claim.





Effect of Halide Anions on Electrochemical CO₂ Reduction in Non-Aqueous Choline Solutions using Ag and Au Electrodes

Hengameh Farahmandazad,^{*[a]} Simone Asperti,^[a] Ruud Kortlever,^[a] Earl Goetheer,^[a] and Wiebren de Jong^[a]

In this study, the effect of halide anions on the selectivity of the CO_2 reduction reaction to CO was investigated in choline-based ethylene glycol solutions containing different halides (ChCl:EG, ChBr:EG, ChI:EG). The CO_2RR was studied using silver (Ag) and gold (Au) electrodes in a compact H-cell. Our findings reveal that chloride effectively suppresses the hydrogen evolution reaction and enhances the selectivity of carbon monoxide production on both Ag and Au electrodes, with relatively high selectivity values of 84% and 62%, respectively. Additionally, the effect of varying ethylene glycol content in the choline chloride-containing electrolyte (ChCl:EG 1:X, X=2, 3, 4) was

1. Introduction

In recent times, carbon capture and utilization (CCU) technologies have gained interest as innovative approaches to mitigate CO₂ emissions, offering both environmental and economic benefits.^[1,2] Among these, electrochemical CO₂ reduction reaction (CO₂RR) stands out as a promising method of CCU approaches to convert CO₂ into valuable chemicals and fuels, driven by renewable energy sources like solar or wind power. This approach has attracted significant attention in the past few decades leading to a significant number of studies focused on developing the CO₂RR toward industrial applications.^[3-5] However, challenges such as low product selectivity, catalyst instability, and in some cases low activity are currently hampering its large-scale application.^[6] To address these issues, significant research efforts have been dedicated to improving electrocatalysts,^[7] electrolytes,^[8,9] and electrolyzers,^[10] with a focus on reducing overpotentials and enhancing selectivity toward commercially important products like carbon monoxide,

 [a] H. Farahmandazad, S. Asperti, R. Kortlever, E. Goetheer, W. de Jong Section of Large Scale Energy Storage, Process & Energy Department, Faculty of Mechanical Engineering Delft University of Technology Leeghwaterstraat 39, 2628 CB, Delft, The Netherlands E-mail: h.farahmandazad@tudelft.nl

- Supporting information for this article is available on the WWW under https://doi.org/10.1002/open.202400166
- © © 2024 The Authors. ChemistryOpen published by Wiley-VCH GmbH. This is an open access article under the terms of the Creative Commons Attribution License, which permits use, distribution and reproduction in any medium, provided the original work is properly cited.

investigated to improve the current density during CO₂RR on the Ag electrode. We observed that a mole ratio of 1:4 exhibited the highest current density with a comparable faradaic efficiency toward CO. Notably, an evident surface reconstruction process took place on the Ag surface in the presence of Cl⁻ ions, whereas on Au, this phenomenon was less pronounced. Overall, this study provides new insights into anion-induced surface restructuring of Ag and Au electrodes during CO₂RR, and its consequences on the reduction performance on such surfaces in non-aqueous electrolytes.

ethylene, methane, methanol, formic acid, higher molecular weight carboxylic acids, and aldehydes.^[11,12]

Particularly, carbon monoxide (CO) is considered a promising product as it can be used as intermediate in downstream chemical transformations. CO can also be used in combination with hydrogen (forming syngas) for industrial applications, with an annual global production of approximately 150 Mtonnes, reported in 2018.^[13]

The choice of electrode material plays a critical role in determining product selectivity in CO_2RR . Silver (Ag) and gold (Au) electrodes are known to exhibit high selectivities toward CO, attributed to their weak CO binding, hindering further reduction of CO, and facilitating easy desorption of CO* from the surface.^[14-16]

Furthermore, the interaction between electrodes and electrolytes significantly influences electrocatalytic performance.^[8,17–20] Electrolytes can influence the electrocatalytic performance by changing the surface morphology as a result of electrode-electrolyte interactions, impacting product distribution.^[18,21] Moreover, the electrolyte properties including the cation and anion species used, their overall concentration, CO₂ solubility, electrical conductivity, viscosity, and electrolyte pH influence the local reaction conditions at the electrocatalytic surface and thus the product distribution and performance of the electrocatalyst.^[15,19,20,22,23]

Electrolytes for CO_2RR can be roughly categorized as aqueous and non-aqueous solvents. Aqueous electrolytes allow for hydrocarbon production; however, often the abundant presence of water and protons promotes the hydrogen evolution reaction (HER). Therefore, the faradaic efficiency (FE) values toward CO_2 reduction products remains often limited.^[9,24] Moreover, the solubility of CO_2 in aqueous electrolytes at

ChemistryOpen 2024, e202400166 (1 of 10)

atmospheric pressure is low (\approx 34 mM), which constrains the amount of CO₂ dissolved in the electrolyte and, consequently, limits the CO₂RR.^[9,25] In contrast, non-aqueous electrolytes offer higher CO₂ solubility and lower proton and water concensuppressing HER and enhancing trations, CO₂RR efficiency.^[8,9,26,27] Nevertheless, the presence of water is, most of the times, unavoidable, since water can crossover from the aqueous anolyte - when used - to the catholyte. While most non-aqueous electrolytes can effectively suppress the HER, a small amount of water, serving as a proton donor, can enhance current densities for CO2RR.^[28] Furthermore, water can be generated during the CO₂ reduction reaction, following the widely accepted mechanistic pathway for CO formation. Over either Ag or Au electrodes, the initial proton and electron transfer to the dissolved CO₂ forms an adsorbed species *COOH (Eqs. (1)-(2)). This intermediate species eventually results in CO formation, once a proton and electron transfers to the hydroxyl group in *COOH form and produces water.^[14,25,29]

Some non-aqueous electrolytes face challenges due to their relatively low electrical conductivity and high viscosity, which can be overcome using additives such as ionic liquids (IL), deep eutectic solvents (DES), organic salts, and other ionic species.^[24] These additives affect the electrochemical process by enhancing the CO₂ concentration at the electrode surface, altering the local electric field, adjusting intermediates' adsorption energy, and causing changes in surface morphology.^[24] The presence of ionic species plays an impacting role on the electrochemical process, and their contribution depends on (I) the size of ionic species; (III) the specific adsorption of ions on the metallic electrodes; (III) their hydration strength; and (IV) the intrinsic physical and chemical properties of ions in the electrolyte.^[21,24] Interestingly, their effect is visible on the electrode surface and changes the catalyst morphology during CO₂RR.^[24]

For instance, studies by Rosen et al. showed that ionic liquids can significantly lower the onset potentials of CO_2RR , suppressing the HER on silver electrodes.^[30] Gao et al. observed how the presence of halide anions can lower overpotential and heighten the selectivity of CO_2RR , attributing this enhancement to their specific adsorption on the surface of copper electrodes.^[31] Similarly, Huang et al. observed increased faradaic efficiencies and partial current densities for ethylene and ethanol on copper electrodes in the presence of halides, particularly iodide in aqueous solutions.^[32] Moreover, research by Zhou et al. highlighted the effect of chloride-containing ILs in reducing CO_2 to CO in aqueous electrolytes, suppressing HER driven by water-anion and water-cation interactions.^[33]

While deep eutectic solvents share similarities with IL-based systems in facilitating CO_2RR , they offer distinct advantages such as abundance, biodegradability, affordability, ease of preparation, and environmental friendliness.^[34] These attributes make deep eutectic solvents attractive for various applications including CO_2 capture^[34,35] and serving as electrolytes^[36–38] in

 $\rm CO_2 RR.$ Notably, the use of such solvents can limit water presence, thereby suppressing HER and enhancing $\rm CO_2 RR$ efficiency. $^{[39]}$

Choline chloride (ChCl) and ethylene glycol (EG) can form a deep eutectic solvent and offer distinctive advantages for CO₂ reduction reactions due to their properties and roles in catalysis.^[37] Previous studies have highlighted the co-catalytic potential of choline chloride in non-aqueous electrolytes, showing lowered onset potentials for reduction current and increased selectivity toward CO.[37] By altering the electrochemical environment, choline chloride enhances catalytic activity and promotes selectivity toward desired CO₂ reduction products.^[18] Ethylene glycol, a commonly used solvent in industry, can function as a co-catalyst or co-solvent in CO₂ reduction reactions, facilitating the solubilization of CO₂ and enhancing its availability for the catalytic process. Additionally, ethylene glycol is relatively non-toxic and widely available on an industrial scale further enhancing its application.[39-41] Therefore, their utilization holds promise for the development of more efficient and sustainable processes aimed at converting CO₂ into valuable chemicals and fuels.

However, despite extensive research^[29,32,42-45] on the influence of specific anions on CO₂RR product selectivity, the effect of halide anions in organic solvents on silver and gold electrodes remains largely unexplored. Therefore, to elucidate this effect, this study aims to investigate the CO₂RR using Choline-X (X=Cl⁻, Br⁻, l⁻) solutions in ethylene glycol as electrolytes, coupled with silver and gold electrodes in a compact H-cell setup. Employing cyclic voltammetry (CV) and chronoamperometry (CA), the behavior of electrocatalytic reduction of CO₂ to CO on both electrodes in selected solvents was examined, with further analysis conducted through scanning electron microscopy (SEM), energy-dispersive X-ray spectroscopy (EDS), atomic force microscopy (AFM), and inductively coupled plasma optical emission spectroscopy (ICP-OES). Herein, we clearly demonstrate that Cl⁻ stands out as anion for the surface reconstruction of a flat silver surface, resulting also in higher FE's and partial current densities for CO production. Although much research is needed in the field of non-aqueous solvents, we believe that the findings reported in this work will be helpful for the improvement of the CO₂RR and, in turn, speed up the research in the field of CCU technologies.

2. Materials and Methods

2.1. Materials

Three different choline-based salts – choline chloride (\geq 98%, Sigma–Aldrich), choline bromide (> 98.0%, TCI), and choline iodide (> 98.0%, TCI) – were procured from commercial suppliers. These salts were used as hydrogen bond acceptors (HBA) and dissolved in ethylene glycol (\geq 99.5%, for analysis, EMSURE), serving as a hydrogen bond donor (HBD). The prepared deep eutectic solvents were utilized as catholytes, while a 0.5 M aqueous solution of sulfuric acid (95–98%, ACS reagent, Sigma–Aldrich) was employed as an anolyte.

21911363,0

For the electrodes, a silver (Ag) foil $(1.0 \times 25 \times 25 \text{ mm}, \text{MaTeck}, 99.9\%$ metal basis) and a gold (Au) foil $(1.0 \times 25 \times 25 \text{ mm}, \text{MaTeck} 99.99\%$ metal basis) served as working electrodes, while a platinum (Pt) foil $(0.1 \times 25 \times 25 \text{ mm}, \text{MaTeck}, 99.99\%$ metal basis) was utilized as the counter electrode. The Ag electrode underwent sanding with silicon carbide grinding papers of varying roughness (#80, 180, 320, 800,1200, 2000, SiC paper, Struers), followed by polishing to a mirror-like finish using diamond suspensions and alumina pastes. Subsequently, the electrodes were sonicated in an ultrasonic bath (M2800H, Bransonic) to eliminate any traces of the polishing pastes and rinsed with ultrapure water (resistivity 18.2 M Ω ·cm at 25°C, Q-POD1, Merck Milli-Q) and dried with air. Organic impurities deposited on the surfaces of the Au and Pt electrodes were removed through flame annealing before each experiment.

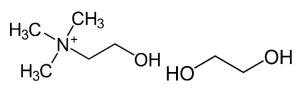
A leak-free Ag/AgCl reference electrode (1 mm OD, LF-1, Innovative Instruments), stored in a 3 M KCl solution, served as reference electrode. A cation exchange membrane Nafion^m 117 (thickness 0.007 in, perfluorinated, Sigma–Aldrich), stored in ultrapure water, was utilized to separate the anolyte and catholyte cell compartments.

High-purity nitrogen and carbon dioxide gases (5 and 4.5 purity, Linde Gas Benelux B.V.) were supplied for the experiments. All procedures were conducted at room temperature and pressure, and each experiment was performed in duplicate, with reported results being averaged.

2.2. Electrolyte Preparation

A series of choline-based solvents with different anion structures (as depicted in Figure 1) were synthesized to serve as catholytes. The preparation of Choline Chloride:Ethylene Glycol (ChCl:EG) electrolytes followed the methodology outlined by Abbott et al.^[46] To ensure minimal water content and achieve a non-aqueous solution, choline chloride underwent drying in a laboratory oven (E 28, Binder) at 110 °C for 2 hours.^[47] Subsequently, ChCl:EG solutions at mole ratios of (1:2), (1:3), and (1:4) were prepared by mixing dried choline chloride with ethylene glycol. This mixture was gently stirred and heated to $80 \,^{\circ}$ C for 2 hours until a clear, colorless, and homogeneous liquid was obtained. After cooling to room temperature, the solution was stored under vacuum conditions to prevent water contamination between experiments.

Similar preparation methods were employed for Choline Bromide:Ethylene Glycol (ChBr:EG = 1:4) and Choline lodide:Ethylene Glycol (ChI:EG = 1:4) electrolytes, with the temper-



Choline

Ethylene Glycol

Figure 1. The structures of choline and ethylene glycol.

ChemistryOpen 2024, e202400166 (3 of 10)

ature increased to 90 $^\circ\text{C}.$ For Ch1:EG, the addition of 15 wt% water to the final solution was necessary to prevent crystal formation.

2.3. Characterization

The electrical conductivity of the electrolytes was measured using a pH/conductometer (914, Metrohm), while their viscosity was measured using a rotating viscometer (low-shear 40, Contraves[™]). The water content was determined using a volumetric Karl–Fischer titrator (V10S, Mettler Toledo). All measurements were performed at room temperature and ambient pressure conditions. To analyze the elements present in the electrolyte, an inductively coupled plasma optical emission spectroscopy analyzer (ICP-OES) (Spectro Arcos, Ametek) was utilized.

Before and after CO₂RR, the surface of the silver and gold working electrodes underwent characterization using scanning electron microscopy and energy-dispersive X-ray spectroscopy (SEM-EDS, Jeol 6500 F) to monitor surface morphology changes and surface impurities, respectively. The SEM operated with an electron beam energy of 15 kV and at a working distance of 25 mm. Additionally, surface topography measurements were conducted using an atomic force microscope (AFM – Dimension Edge Scanning Probe Microscope, Bruker). Surface scanning was performed in Tapping mode using a high-sensitivity silicon probe (RTESPA-300, Bruker).

2.4. Electrolysis Cell Configuration, Operation, and Analysis

Cyclic voltammetry (CV) measurements were performed in a three-electrode H-cell, where electrolytes were saturated either with N₂ or CO₂, using a scan rate of 50 mV/s. Controlled potential electrolysis (CPE) experiments were conducted via chronoamperometry (CA) in a custom compact three-electrode divided electrochemical cell, as previously described.^[48] This cell, divided by a cation exchange membrane (Nafion[™] 117), facilitated proton transfer from the acidic anolyte to the catholyte while preventing the transport of liquid products from the working electrode to the counter electrode, where they could be oxidized. Each cathode and anode compartment contains 1.8 mL electrolytes and 1 cm² electrode surface area. The parallel plate electrode geometry ensures uniform voltage distribution over the catalyst surface.^[48] A leak-free Ag/AgCI reference electrode was inserted in the cathode compartment to monitor the working electrode potential. The cell components, fabricated from PEEK, underwent cleaning with a 20% (v/ v) aqueous nitric acid solution, followed by rinsing with Milli-Q water and drying with air and nitrogen.

Electrochemical experiments were carried out using either a single-channel potentiostat (BioLogic SP-200) or a multichannel potentiostat (BioLogic VSP 300), controlled by BioLogic's EC-Lab® software (version 11.30). Faradaic efficiencies for products obtained during CPE experiments were calculated as the average of two reproducible results with their standard error.

© 2024 The Authors. ChemistryOpen published by Wiley-VCH GmbH

А

0

-1

-2

-3

-0.8

Potentiostatic electrochemical impedance spectroscopy (PEIS) was employed to determine resistance (R_u), with all potentials reported versus the Ag/AgCl reference electrode.

For electrochemical measurements, the anode chamber was filled with a 0.5 M aqueous solution of sulfuric acid, left open to the atmosphere. Meanwhile, the cathode chamber was filled with the specific electrolyte under study and continuously purged with CO₂ at a flow rate of 8 mL.min⁻¹ for one hour during CPE experiments. The CO₂ flow rate was regulated by a mass flow controller (F-201CV/F-211CV, Bronkhorst®) integrated into a gas flow meter upstream of the cell. CO₂ purge was started 20 minutes before the experiments to ensure electrolyte saturation.

Gaseous products produced in the cathode chamber were directed to an in-line gas chromatograph (GC) (Compact GC4.0, Global[™] Analyzer Solutions G.A.S) for analysis. The GC was equipped with two thermal conductivity detector (TCD) channels and one flame ionization detector (FID) channel. It was calibrated in a concentration range from 50 to 8000 ppm for gas products, including hydrogen (H₂), carbon monoxide (CO), methane (CH₄), ethylene (C_2H_4), and ethane (C_2H_6), using calibration standards of these gasses in CO2 (Linde Gas Benelux B.V.).

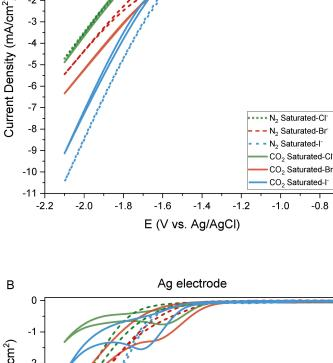
Liquid products in both chambers were accumulated during the reaction. After the experiments, samples were collected for further analysis using high-performance liquid chromatography (HPLC) (Agilent 1260 Infinity, Agilent Technologies). HPLC analysis involved injecting 5 µl of the solution onto two Aminex HPX-87 H columns (Biorad) placed in series. The columns, heated to 60 $^{\circ}$ C, utilized an eluent containing 1 mM H₂SO₄ in ultrapure water, with a refractive index detector (RID) employed for product detection. Calibration of the HPLC was performed with standard aqueous solutions in a range of 0.1 mM to 50 mM for liquid products, including oxalic acid, glyoxal, formate, acetic acid, ethylene glycol, acetaldehyde, methanol, ethanol, acetone, propionaldehyde, 2-propanol, 1-propanol, choline chloride, and acetic acid.

3. Results and Discussion

3.1. Effect of Counter lons

Understanding of how different halide anions in the choline halide and ethylene glycol electrolyte influence the performance of CO₂ reduction reactions is crucial for advancing electrochemical processes in this system. We explored this by using various choline salts (ChX:EG, with X=Cl⁻, Br⁻, l⁻) and conducted cyclic voltammetry (CV) experiments to determine the potential range for CO₂ reduction on Au and Ag electrodes.

We observed distinct behaviors in N₂ and CO₂ saturated electrolytes (Figure 2). In this figure, N₂-saturated solutions represented by dotted lines show a gradual decrease in current with increasingly negative potentials, indicative of the hydrogen evolution reaction. However, introducing CO₂ which is represented by solid lines led to the appearance of a reduction peak, suggesting CO₂ reduction reaction (Figure 2 and Table 1).



Au electrode

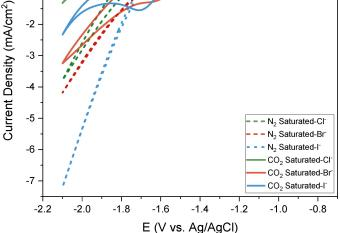


Figure 2. Cyclic voltammograms of A) Au foil electrode, and B) Ag foil electrode in ChX:EG 1:4 (X: Cl⁻, Br⁻, I⁻) electrolytes saturated with either N₂ (dotted lines) or CO₂ (solid lines).

Table 1. Onset potentials of ChX:EG 1:4 (X: Cl ⁻ , Br ⁻ , l ⁻) electrolytes saturated with N ₂ and CO ₂ .						
	E (V vs. Ag/AgCl)					
	Au			Ag		
	Cl⁻	Br ⁻	I_	CI^-	Br^-	Ι-
N ₂	-1.60	-1.35	-1.40	-1.70	-1.50	-1.40
CO ₂	-1.37	-1.31	-1.28	-1.57	-1.60	-1.70
Onset shift	0.23	0.04	0.12	0.13	-0.10	-0.30

21911363,0

nloaded from https://chemistry-europe.onlinelibary.wiley.com/doi/10.1002/open.202400166 by Technical University Delft, Wiley Online Library on [17/09/2024]. See the Terms and Conditions (https://onlinelibrary.wiley.com/terms-and-conditions) on Wiley Online Library for rules of use; OA articles are governed by the applicable Creative Commons License

To confirm this hypothesis, we further evaluated the CO₂RR performances at specific reduction peak potentials (-1.4 V, -1.5 and -1.6 V vs. Ag/AgCl) for both silver and gold electrodes. Gas chromatography (GC) analysis confirmed the production of CO and H₂ for the CO₂ saturated electrolytes with varying selectivities, highlighting the influence of the electrolyte composition. (Figure 3 and Table S2 and S3). No other products such as formate or hydrocarbons were detected by either GC or HPLC (Figure S1). The generation of hydrogen stems from the availability of protons and water within the system. As previously mentioned, water can permeate into the catholyte

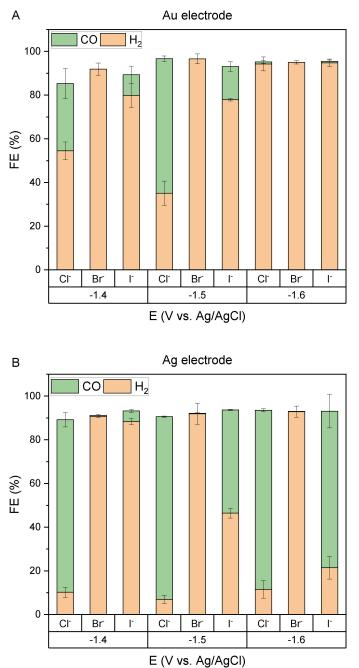


Figure 3. Faradaic efficiency for CO and H_2 on A) Au electrode B) Ag electrode in ChX:EG 1:4 (X:Cl⁻, Br⁻, l⁻) catholytes after 1 hour of controlled potential electrolysis experiments.

through membrane crossover from the aqueous anolyte and is also produced during the CO_2 reduction reaction (Eqs. (1) and (2)). The presence of water was quantified through Karl–Fischer titration conducted before and after the experiment (Table S1).

Interestingly, we found that the Ag electrode outperforms the Au electrode in terms of CO selectivity at all investigated potentials, regardless of the type of anion present in the electrolyte. However, it is important to note that the presence of different halide ions significantly impacted the CO selectivity and faradaic efficiency (FE_{co}). Specifically, Cl⁻ exhibited the highest FE_{co} on both Ag and Au electrodes.

For the Ag electrode, a FE_{co} exceeding 80% was consistently observed at all three selected potentials in the presence of Cl⁻, while l⁻ demonstrated heightened CO selectivity with more negative potentials. Additionally, it is evident that the hydrogen evolution reaction occurred more prominently in the presence of l⁻. The observed trend for CO selectivity (Figure 3) and its partial current density (Figure 4) was found to be Cl⁻ > l⁻ > Br⁻, which aligns with findings by Garg et al. Despite their use of aqueous electrolytes, the trend remains similar.^[29] Furthermore, the obtained CO faradaic efficiency of 84% in the presence of Cl⁻ is comparable to experimental observations by Vasilyev et al.^[37] and Garg et al.^[29] reporting 78% and 94% in ChCl:EG (1:2) and 0.1 M ChCl in water, respectively.

On the Au electrode, the highest CO selectivity within this potential range was achieved at -1.5 V vs. Ag/AgCl. When Cl⁻ was present in the solution, the FE_{co} reached 62%, whereas with l⁻, it was lower at the same potential (FE_{co}=15%). Notably, on the Au electrode, the hydrogen evolution reaction is predominantly observed after 1 hour. Meanwhile, CO production on the Ag electrode steadily is increased over time and stabilized after 1 hour in the presence of Cl⁻ (Figure S3 and S5 and S6).

The observed trends are attributed to various factors, including the hydration strength of the ions, their adsorption on electrode surfaces, their effects on the double layer capacitance, and morphology changes driven by adsorbed reaction intermediate facilitation of atomic mobility (ARIAM) mechanism.^[18,21,23,29]

Smaller anions like Cl⁻ exhibit stronger hydration compared to larger counterparts such as Br⁻ and l⁻. This increased hydration restricts the presence of free water within the double layer, consequently suppressing the hydrogen evolution reaction.^[23,29] Conversely, larger anions tend to cover the catalyst electrode surface, occupying active sites and limiting the availability for CO₂ reduction. This elucidates the remarkable enhancement of CO₂RR and suppression of HER observed in the presence of Cl⁻.

For larger anions like I⁻, this observation (Figure 3 and 4) is attributed to a higher surface coverage of I⁻, resulting in a relatively lower CO partial current density. Additionally, the results of Karl-Fischer titration experiments suggest that the enhanced HER activity with I⁻ may also stem from the additional and unavoidable amount of water originating from the electrolyte solution preparation.

Surprisingly, we observed a completely different behavior when Br^- is present in the solution. The hydrogen evolution

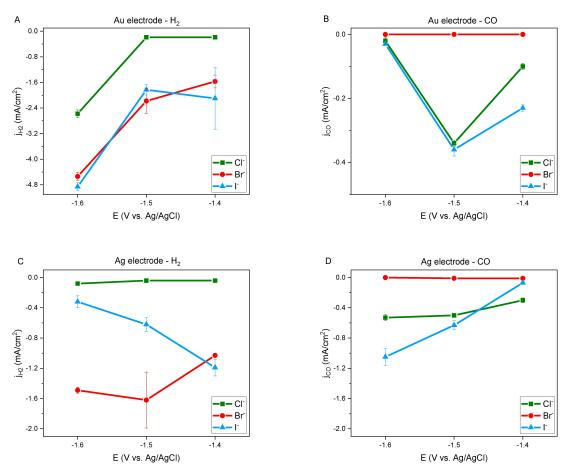


Figure 4. Partial current density vs. applied potential: A) Au electrode – H_2 B) Au electrode – CO C) Ag electrode – H_2 D) Ag electrode – CO in ChX:EG 1:4 (X:Cl⁻, Br⁻, I⁻) catholytes after 1 hour of controlled potential electrolysis experiments.

reaction becomes more prominent for both Au and Ag electrodes in the presence of Br⁻. This observation is consistent with findings by Garg et al., who observed higher HER activity when Br⁻ anion was used in an aqueous solution over an Ag electrode.^[29] This increased HER activity results in higher current densities and exhibits faster kinetics than CO₂RR. We noticed a minimal shift in onset potential between N₂-saturated and CO₂saturated electrolytes, suggesting slight changes in reaction conditions. In contrast to Br⁻, the presence of Cl⁻ results in the highest positive shift in onset potential.

Furthermore, the adsorption of chloride ions on an Ag electrode initiates at a potential less negative than that of the bromide anion.^[49] Other studies verify that Cl⁻ not only suppresses HER but also enhances CO₂ selectivity through surface adsorption on electrodes, promoting increased CO production.^[29,42-44] However, this effect is less pronounced for Au electrodes. Eberhardt et al. demonstrated the gradual adsorption process of chloride on Au in aqueous solution, noting the significant strength of this adsorption.^[50]

The concentration of halide anions near the cathode surface significantly influences the electrochemical properties and structure of the surface. These ions form direct bonds with the electrode surface, impacting the double layer capacitance. Chen et al. demonstrated the beneficial role of Cl^- in CO_2RR by

facilitating electron transfer processes. They illustrated that solvated Cl⁻ ions adsorb specifically on the surface, forming bonds with the catalyst electrode. Subsequently, electrons flow from the electrode to the adsorbed Cl⁻, facilitating the reduction of CO₂ near the electrode surface and at the same time suppressing the hydrogen evolution reaction.^[42,44]

To further investigate the interactions between different anions and the electrode surface, we conducted qualitative and quantitative surface characterization techniques, including SEM-EDX and AFM. Our aim was to explore how the electrode surface undergoes restructuring and changes in roughness following CO_2RR .

In Figure 5, SEM images reveal that both Au and Ag electrodes exhibited rougher surfaces compared to freshly polished ones. Particularly noteworthy is the increased roughness observed on the Ag electrode after CO_2RR , as evident in comparisons with the Au electrode (Table S7 and S8). This roughened texture is also clearly depicted in the AFM topography images (Figure 6 and S7). The average roughness (R_a) significantly increased from 1.8 nm for a freshly polished Ag electrode before CO_2RR to 8.8 nm after CO_2RR in ChCl (Table S6).

We hypothesize that this roughening of the flat Ag surface is a result of surface reconstruction, driven by the dissolution of

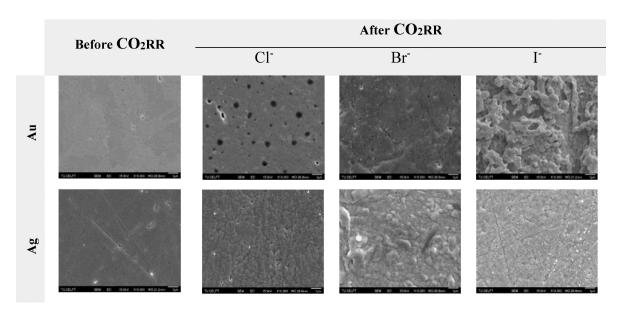


Figure 5. SEM images of electrodes before and after CO₂RR for 1 hour at -1.5 V vs. Ag/AgCl over Au and Ag electrodes in ChX:EG 1:4 (X:Cl⁻, Br⁻, l⁻) electrolytes, scale bar 1 μ m.

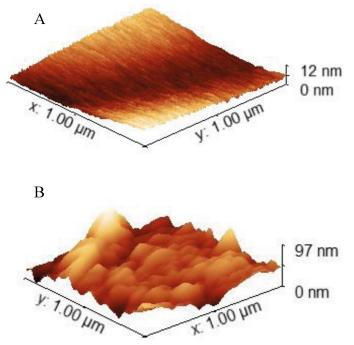


Figure 6. AFM topography images of the Ag surface A) before CO_2RR , B) after CO_2RR for 1 hour at -1.5 V vs. Ag/AgCl in ChCl:EG 1:4 electrolyte.

Ag oxide layers and their subsequent redeposition on the electrode surface, as noted by Garg et al.^[18] Furthermore, we conducted ICP-OES analysis on the catholyte solutions before and after CO_2RR experiments, which supported our hypothesis by detecting the dissolution of Ag only after CO_2RR (Table S5).

Consistent with the electrochemical reduction of CO₂ on the Ag electrode in ChCl, AFM topography analysis revealed surface reconstruction during CO₂RR. This reconstructed surface, characterized by increased roughness, facilitates a more distributed surface area and alters the electrochemically active surface area

for CO_2 reduction. Consequently, this enhanced roughness indicates a surface reconstruction process driven by dissolution-redeposition phenomena at the electrode-electrolyte interface during CO_2RR .

3.2. Effect of Increasing Organic Solvent Content

Here, we further explore the effect of ethylene glycol content in Cl^- containing electrolytes on enhancing current density during CO_2RR and CO selectivity on the Ag electrode. The ChCl and Ag electrode combination, which exhibited superior CO selectivity in previous experiments, was chosen for this investigation.

Initially, the performance of the electrolyte at different mole ratios of ethylene glycol and ChCl on Ag was assessed through cyclic voltammetry under electrolytes saturated with N₂ and CO₂ (Figure 7). Consistent with previous cyclic voltammograms, a reduction peak was only observed when the electrolyte was saturated with CO₂.

Upon increasing the mole ratio of EG to ChCl from 2 to 4, no significant shift was observed for CO₂-saturated electrolytes (-1.6, -1.55, and -1.6 V vs. Ag/AgCl for ChCl:EG 1:2, 1:3, and 1:4, respectively). However, conducting CPE experiments at -1.5 V vs. Ag/AgCl revealed a slight improvement in total current density with increasing EG content (Table 2). This resulted in a higher partial current density to H₂ with a relatively similar partial current density of CO (Table S4).

The results for ChCI:EG (1:2) on an Ag electrode were comparable to those reported by Vasilyev et al., with 78% FE_{co} and a total current density of $-0.43 \text{ mA.cm}^{-2.[37]}$ The higher current density in a solution with higher EG content can be attributed to the observed reduction in viscosity and slight improvement in electrical conductivity (Table 2). However, it remained relatively low, likely due to the formation of a thicker

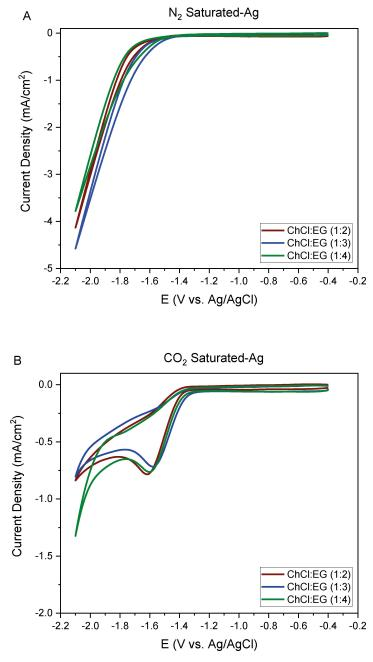


Figure 7. Cyclic voltammograms of ChCI:EG 1:X (X:2, 3, 4) electrolytes over Ag electrode in electrolytes saturated with A) N₂, B) CO₂.

hydrodynamic boundary layer at the catalyst surface, limiting efficient mass transport of $\rm CO_2$.

Furthermore, increasing the EG mole ratio to 4 resulted in increased CO₂ solubility due to the increased free volume within the deep eutectic solvent, providing more CO₂ in the system and leading to enhanced CO formation ($FE_{CO} = 84\%$).^[34] However, under this condition, HER also competes with CO₂ reduction, as evidenced by a relatively higher partial current density for H₂. Additionally, through testing with HPLC, we observed the diffusion of EG to the anode compartment during the reaction (Figure S2). This diffusion resulted in the crossover of water to the cathode compartment, thereby creating an environment conducive to enhanced H₂ formation.

4. Conclusion and Recommendations

In this study, we investigated the electrochemical reduction of CO_2 using an electrolyte containing choline cation paired with various halide anions (Cl⁻, Br⁻, and l⁻) in ethylene glycol on Ag and Au cathodes. Our findings revealed that the Ag electrode outperformed the Au electrode in terms of CO selectivity. Anion variations demonstrated a notable impact on the electrocatalytic performance in CO_2RR , with the highest faradaic efficiency for CO observed with Cl⁻ as the counter ion in the electrolytes for both electrodes.

This study led us to conclude that the intrinsic characteristics of ${\rm Cl}^-$ not only suppressed HER but also enhanced the

ChemistryOpen 2024, e202400166 (8 of 10)

Electrolyte

ChCI:EG

ChCl:EG

underway.

Supplementary Data

the supporting information file.

Acknowledgements

1:2 ChCl:EG

1:3

1:4

AgCl over the Ag electrode.

FE_{co}/

 $\mathsf{FE}_{\mathsf{H2}}$

17.5

16.7

12.2

current density of 0.6 mA.cm⁻².

potential electrolysis experiments at 25 °C.

4) electrolytes. FE was measured at an applied potential of -1.5 V vs. Ag/

Viscosity*

(mPa.s)

29

21

20

Total current

density

-0.45

-0.51

-0.60

* Physical properties of electrolytes were measured before the controlled

selectivity of CO_2 through surface adsorption on both Ag and Au electrodes, thereby promoting CO production. On the Ag

electrode, Cl⁻ played a significant role in forming an active

surface layer, leading to significantly higher partial current

density of CO compared to H₂. This restructuring of surface

morphology contributed to the catalytic activity and selectivity

of the silver surface, which remained stable after 1 hour with a

explored using different ratios of ethylene glycol in the chloride

containing electrolyte over the Ag electrode. While all three

ratios showed stable total current densities throughout con-

trolled potential electrolysis experiments, they remained rela-

tively low. Despite the improved viscosity with increased EG

content, a thicker hydrodynamic boundary layer at the catalyst

surface hindered efficient mass transport of CO2. Nevertheless,

we speculate that employing a gas-diffusion electrode (GDE) in

a continuous flow-cell setup and incorporating co-solvents

could further enhance electrolyte performance by decreasing

viscosity and increasing CO₂ solubility, which is currently

anion-induced surface restructuring of Ag and Au electrodes

during electrochemical CO₂ reduction, offering a pathway to

Supplementary data associated with this article can be found in

The authors would like to acknowledge the funding from

TOeLS, an activity co-financed by Shell and a PPP-allowance

from Top Consortia for Knowledge and Innovation (TKI's) of the

Ministry of Economic Affairs and Climate in the context of the

TU Delft e-Refinery program. The authors would also like to

thank Dr. Marilia Pupo for the lab experiment support. We also

optimize electrolyte performance in non-aqueous solutions.

This work contributes to provide valuable insights into

To further improve the low current density observed, we

(mA.cm⁻²)

Conductivity*

(mS.cm⁻¹)

8.7

9.6

9.1



21911363,0

Conflict of Interests

The authors declare no conflict of interest.

Data Availability Statement

The data that support the findings of this study are available from the corresponding author upon reasonable request.

for providing and conducting the AFM surface characterization.

Keywords: Electrochemical CO_2 reduction \cdot Gold electrode \cdot Halide anion effect \cdot Non-aqueous electrolyte \cdot Silver electrode

- [1] E. S. Sanz-Pérez, C. R. Murdock, S. A. Didas, C. W. Jones, Chem. Rev. 2016, 116, 11840–11876.
- [2] E. I. Koytsoumpa, C. Bergins, E. Kakaras, J. Supercrit. Fluids 2018, 132, 3– 16.
- [3] A. D. N. Kamkeng, M. Wang, J. Hu, W. Du, F. Qian, Chem. Eng. J. 2021, 409, 128138.
- [4] J. Resasco, A. T. Bell, Trends Chem. 2020, 2, 825-836.
- [5] P. Ganji, R. A. Borse, J. Xie, A. G. A. Mohamed, Y. Wang, Adv. Sustainable Syst. 2020, 4, 2000096.
- [6] S. C. Perry, P. ki Leung, L. Wang, C. Ponce de León, Curr. Opin. Electrochem. 2020, 20, 88–98.
- [7] W. Choi, D. H. Won, Y. J. Hwang, J. Mater. Chem. A 2020, 8, 15341– 15357.
- [8] M. Moura de Salles Pupo, R. Kortlever, ChemPhysChem 2019, 20, 2926– 2935.
- [9] M. König, J. Vaes, E. Klemm, D. Pant, iScience 2019, 19, 135–160.
- [10] Y. Yang, F. Li, Curr. Opin. Green Sustain. Chem. 2021, 27, 100419.
- [11] W. Zhang, Y. Hu, L. Ma, G. Zhu, Y. Wang, X. Xue, R. Chen, S. Yang, Z. Jin, Adv. Sci. 2018, 5, 1700275.
- [12] F.-Y. Gao, R.-C. Bao, M.-R. Gao, S.-H. Yu, J. Mater. Chem. A 2020, 8, 15458–15478.
- [13] M. Jouny, W. Luc, F. Jiao, Ind. Eng. Chem. Res. 2018, 57, 2165–2177.
- [14] T. Hatsukade, K. P. Kuhl, E. R. Cave, D. N. Abram, T. F. Jaramillo, *Phys. Chem. Chem. Phys.* 2014, *16*, 13814–13819.
- [15] T. Zheng, K. Jiang, H. Wang, Adv. Mater. 2018, 30, 1802066.
- [16] K. P. Kuhl, T. Hatsukade, E. R. Cave, D. N. Abram, J. Kibsgaard, T. F. Jaramillo, J. Am. Chem. Soc. 2014, 136, 14107–14113.
- [17] Y. J. Sa, C. W. Lee, S. Y. Lee, J. Na, U. Lee, Y. J. Hwang, Chem. Soc. Rev. 2020, 49, 6632–6665.
- [18] S. Garg, M. Li, T. E. Rufford, L. Ge, V. Rudolph, R. Knibbe, M. Konarova, G. G. X. Wang, *ChemSusChem* 2020, *13*, 304–311.
- [19] X. Zhang, S.-X. Guo, K. A. Gandionco, A. M. Bond, J. Zhang, *Mater. Today* 2020, 7, 100074.
- [20] G. Marcandalli, M. C. O. Monteiro, A. Goyal, M. T. M. Koper, Acc. Chem. Res. 2022, 55, 1900–1911.
- [21] F. Li, X. V. Medvedeva, J. J. Medvedev, E. Khairullina, H. Engelhardt, S. Chandrasekar, Y. Guo, J. Jin, A. Lee, H. Thérien-Aubin, *Nat. Catal.* 2021, 4, 479–487.
- [22] A. S. Varela, Curr. Opin. Green Sustain. Chem. 2020, 26, 100371.
- [23] S. Verma, X. Lu, S. Ma, R. I. Masel, P. J. A. Kenis, Phys. Chem. Chem. Phys. 2016, 18, 7075–7084.
- [24] S. Sharifi Golru, E. J. Biddinger, Chem. Eng. J. 2022, 428, 131303.
- [25] R. Kortlever, J. Shen, K. J. P. Schouten, F. Calle-Vallejo, M. T. M. Koper, J. Phys. Chem. Lett. 2015, 6, 4073–4082.
- [26] I. Burgers, E. Pérez-Gallent, E. Goetheer, R. Kortlever, *Energy Technol.* 2023, 11, 2201465.
- [27] A. S. Kumar, M. Pupo, K. V. Petrov, M. Ramdin, J. R. van Ommen, W. de Jong, R. Kortlever, J. Phys. Chem. C 2023, 127, 12857–12866.
- [28] J. Shi, F. Shen, F. Shi, N. Song, Y.-J. Jia, Y.-Q. Hu, Q.-Y. Li, J. Liu, T.-Y. Chen, Y.-N. Dai, *Electrochim. Acta* 2017, 240, 114–121.
- [29] S. Garg, M. Li, Y. Wu, M. Nazmi Idros, H. Wang, A. J. Yago, L. Ge, G. G. X. Wang, T. E. Rufford, *ChemSusChem* **2021**, *14*, 2601–2611.

ChemistryOpen **2024**, e202400166 (9 of 10)

© 2024 The Authors. ChemistryOpen published by Wiley-VCH GmbH

nloaded from https://chemistry-europe.onlinelibary.wiley.com/doi/10.1002/open.202400166 by Technical University Delft, Wiley Online Library on [17/09/2024]. See the Terms and Conditions (https://onlinelibrary.wiley.com/terms-and-conditions) on Wiley Online Library for rules of use; OA articles are governed by the applicable Creative Commons License

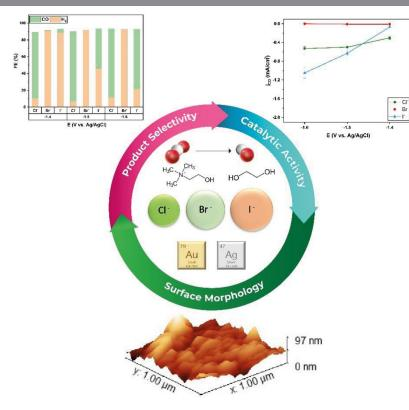
21911363, 0

- [30] B. A. Rosen, A. Salehi-Khojin, M. R. Thorson, W. Zhu, D. T. Whipple, P. J. A. Kenis, R. I. Masel, *Science* 2011, *334*, 643–644.
- [31] D. Gao, F. Scholten, B. Roldan Cuenya, ACS Catal. 2017, 7, 5112–5120.
- [32] Y. Huang, C. W. Ong, B. S. Yeo, ChemSusChem 2018, 11, 3299–3306.
- [33] F. Zhou, S. Liu, B. Yang, P. Wang, A. S. Alshammari, Y. Deng, *Electrochem. Commun.* 2014, 46, 103–106.
- [34] M. H. Nematollahi, P. J. Carvalho, Curr. Opin. Green Sustain. Chem. 2019, 18, 25–30.
- [35] H. Fu, X. Wang, H. Sang, J. Liu, X. Lin, L. Zhang, J. CO2 Util. 2021, 43, 101372.
- [36] N. Ahmad, X. Wang, P. Sun, Y. Chen, F. Rehman, J. Xu, X. Xu, *Renewable Energy* 2021, 177, 23–33.
- [37] D. V. Vasilyev, A. V. Rudnev, P. Broekmann, P. J. Dyson, *ChemSusChem* 2019, 12, 1635–1639.
- [38] L. Chen, Z. Qi, Green Chem. 2023.
- [39] D. V. Vasilyev, P. J. Dyson, ACS Catal. 2021, 11, 1392–1405.
- [40] J. D. Gamarra, K. Marcoen, A. Hubin, T. Hauffman, *Electrochim. Acta* 2019, 312, 303–312.
- [41] R. B. Leron, M.-H. Li, Thermochim. Acta 2013, 551, 14–19.
- [42] T. Chen, J. Hu, K. Wang, K. Wang, G. Gan, J. Shi, Energy Fuels 2021, 35, 17784–17790.

- [43] S. Hong, S. Lee, S. Kim, J. K. Lee, J. Lee, Catal. Today 2017, 295, 82-88.
- [44] Y.-C. Hsieh, S. D. Senanayake, Y. Zhang, W. Xu, D. E. Polyansky, ACS Catal. 2015, 5, 5349–5356.
 [41] K. C. Kim, A. M. C. Kim, S. C. C. Kim, M. C. Kim, A. M. C. Kim, S. C. Kim, M. C. Kim, S. C. Kim, M. K. Kim, S. Kim
- [45] K. Ogura, J. R. Ferrell, A. V. Cugini, E. S. Smotkin, M. D. Salazar-Villalpando, *Electrochim. Acta* 2010, *56*, 381–386.
 [44] A. D. Abbatt, C. Camera, D. L. Davida, D. K. D. La, J. V. T. La, J. V. Y. T. La, J. V. J. V. T. La, J. V. V. T. La, J. V. T. La, J. V. T. La, J. V. V. J. V
- [46] A. P. Abbott, G. Capper, D. L. Davies, R. K. Rasheed, V. Tambyrajah, *Chem. Commun.* 2003, 70–71.
 [47] R. Stefanovic, M. Ludwig, G. B. Webber, R. Atkin, A. J. Page, *Phys. Chem.*
- Chem. Phys. 2017, 19, 3297–3306.
- [48] P. Lobaccaro, M. R. Singh, E. L. Clark, Y. Kwon, A. T. Bell, J. W. Ager, Phys. Chem. Chem. Phys. 2016, 18, 26777–26785.
- [49] G. Beltramo, E. Santos, J. Electroanal. Chem. 2003, 556, 127–136.
- [50] D. Eberhardt, E. Santos, W. Schmickler, J. Electroanal. Chem. 1996, 419, 23–31.

Manuscript received: June 12, 2024 Version of record online:

RESEARCH ARTICLE



H. Farahmandazad*, S. Asperti, R. Kortlever, E. Goetheer, W. de Jong

1 – 11

Effect of Halide Anions on Electrochemical CO₂ Reduction in Non-Aqueous Choline Solutions using Ag and Au Electrodes

The choice of electrolyte and electrode material is of importance in determining the product selectivity. The presence of specific anions also significantly influences CO₂RR product selectivity. In choline-halide ethylene glycol electrolytes, the Ag electrode outperforms the Au electrode in CO selectivity. Among the halides, Cl⁻ notably enhances CO partial current density and leads to an evident surface reconstruction of the Ag surface.