**TU**Delft

(!)



# **IDE Master Graduation**

## Project team, Procedural checks and personal Project brief

This document contains the agreements made between student and supervisory team about the student's IDE Master Graduation Project. This document can also include the involvement of an external organisation, however, it does not cover any legal employment relationship that the student and the client (might) agree upon. Next to that, this document facilitates the required procedural checks. In this document:

- The student defines the team, what he/she is going to do/deliver and how that will come about.
- SSC E&SA (Shared Service Center, Education & Student Affairs) reports on the student's registration and study progress.
- IDE's Board of Examiners confirms if the student is allowed to start the Graduation Project.

## USE ADOBE ACROBAT READER TO OPEN, EDIT AND SAVE THIS DOCUMENT

Download again and reopen in case you tried other software, such as Preview (Mac) or a webbrowser.

#### **STUDENT DATA & MASTER PROGRAMME**

\_\_\_\_ given name \_\_\_

Save this form according the format "IDE Master Graduation Project Brief\_familyname\_firstname\_studentnumber\_dd-mm-yyyy". Complete all blue parts of the form and include the approved Project Brief in your Graduation Report as Appendix 1!

Your master prograr IDE master(s):	 ct the options tha	t apply to you):
2 <sup>nd</sup> non-IDE master:		
individual programme:	 (give da	ate of approval)
honours programme:		
alisation / annotation:		

## **SUPERVISORY TEAM \*\***

family name

student number street & no. zipcode & city

initials

phone email

Fill in the required data for the supervisory team members. Please check the instructions on the right !

** chair ** mentor		dept. / section:dept. / section:	of a non-IDE mentor, including
<sup>2nd</sup> mentor	organisation:	country:	assignment is nosted by
comments (optional)			Ensure a heterogeneous team. In case you wish to include two team members from the same section, please explain why.

Chair should request the IDE



APPROVAL PROJECT BRIEF

To be filled in by the chair of the supervisory team.

chair Lianne Sincere	daje <u>7-/6-</u>	2020	signature	Dun
CHECK STUDY PROGRESS  To be filled in by the SSC E&SA (Shared Service Control of the Study progress will be checked for a 2nd time).				oroject brief by the Ch
Master  Of was into accurate authors perore the many semester without approval of the time.		N. A.	all 1 yea	r master courses pass
30 ec kv totaal	45 ec kv			
name C: van der Bunt	15 10	202	O signature	
	Delft. Please check the si ject Brief, by using the cr	upervisory to	eam and study the pa	NOT APPROVE
FORMAL APPROVAL GRADUATION PROJECT To be filled in by the Board of Examiners of IDE TU Next, please assess, (dis)approve and sign this Pro  • Does the united this thin the IMS as contain in the:	Delft. Please check the si ject Brief, by using the cr Content:	upervisory to	eam and study the pa	NOT APPROVE
FORMAL APPROVAL GRADUATION PROJECT To be filled in by the Board of Examiners of IDE TU Next, please assess, (dis)approve and sign this Pro  • Does the united that the MS around it the:  a	Delft. Please check the si ject Brief, by using the cr Content:	upervisory to	APPROVED	
FORMAL APPROVAL GRADUATION PROJECT To be filled in by the Board of Examiners of IDE TU Next, please assess, (dis)approve and sign this Pro  • Does the united that the MS around it the:  a	Delft. Please check the si ject Brief, by using the cr Content:	upervisory to	APPROVED	NOT APPROVE  NOT APPROVE  comm



Title of Project

	201 6 1 2 2 2 2 2 2 2 2	A life of the control	1 ) 17	_ project titl
		ove) and the start date and end date (but nument allows you to define and clarify		t and simple.
art date _				_ end dat
mplete manr	e, the context of your project, and add ner. Who are involved, what do they v	dress the main stakeholders (interests) alue and how do they currently operat aware of (cultural- and social norms, r	e within the given context? V	Vhat are the
ice available	e for images / figures on next page			
.so avanabil	o tot imagoo / inguros off floxt page			
E TU Delft - I	E&SA Department /// Graduation pro	iect brief & study overview /// 2018-0	1 v30	Page 3 of
tials & Nam	e	Student n	umher	

introduction (continued): space for images

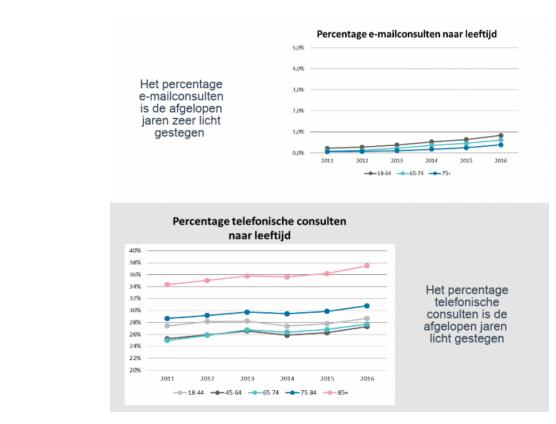
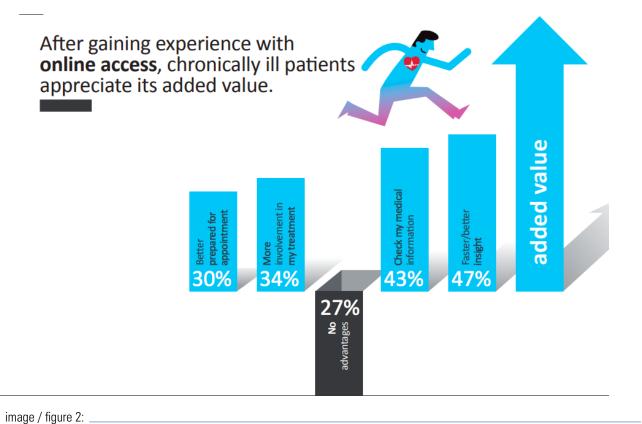


image / figure 1:

Title of Project



IDE TU Delft - E&SA Department /// Graduation project brief & study overview /// 2018-01 v30
Initials & Name \_\_\_\_\_ Student number \_\_\_\_\_



Title of Project

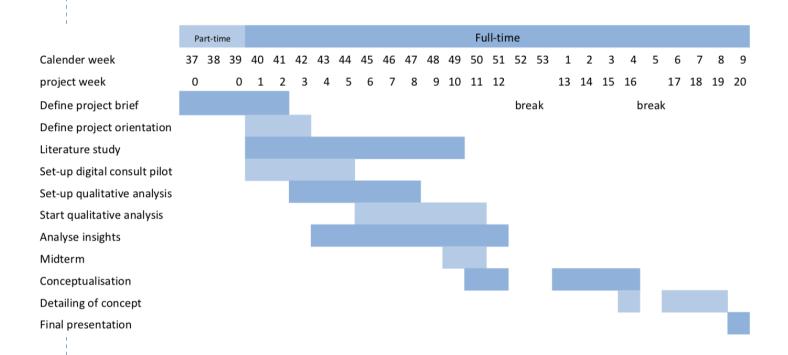
PROBLEM DEFINITION ** Limit and define the scope and solution space of your project to one the EC (= 20 full time weeks or 100 working days) and clearly indicate wha	at is manageable within one Master Gra t issue(s) should be addressed in this pr	aduation Project of 30 oject.
State in 2 or 3 sentences what you are going to research, design, creat out in "problem definition". Then illustrate this assignment by indicatin nstance: a product, a product-service combination, a strategy illustrate	g what kind of solution you expect and ed through product or product-service co	/ or aim to deliver, for
tate in 2 or 3 sentences what you are going to research, design, creat ut in "problem definition". Then illustrate this assignment by indicatin astance: a product, a product-service combination, a strategy illustrate	g what kind of solution you expect and ed through product or product-service co	or aim to deliver, for
State in 2 or 3 sentences what you are going to research, design, creat out in "problem definition". Then illustrate this assignment by indicatin nstance: a product, a product-service combination, a strategy illustrate	g what kind of solution you expect and ed through product or product-service co	or aim to deliver, for
tate in 2 or 3 sentences what you are going to research, design, creat ut in "problem definition". Then illustrate this assignment by indicatin istance: a product, a product-service combination, a strategy illustrate	g what kind of solution you expect and ed through product or product-service co	or aim to deliver, for
tate in 2 or 3 sentences what you are going to research, design, creat ut in "problem definition". Then illustrate this assignment by indicatin istance: a product, a product-service combination, a strategy illustrate	g what kind of solution you expect and ed through product or product-service co	or aim to deliver, for
tate in 2 or 3 sentences what you are going to research, design, creat ut in "problem definition". Then illustrate this assignment by indicatin astance: a product, a product-service combination, a strategy illustrate	g what kind of solution you expect and ed through product or product-service co	or aim to deliver, for
tate in 2 or 3 sentences what you are going to research, design, creat ut in "problem definition". Then illustrate this assignment by indicatin astance: a product, a product-service combination, a strategy illustrate	g what kind of solution you expect and ed through product or product-service co	or aim to deliver, for
tate in 2 or 3 sentences what you are going to research, design, creat ut in "problem definition". Then illustrate this assignment by indicatin astance: a product, a product-service combination, a strategy illustrate	g what kind of solution you expect and ed through product or product-service co	or aim to deliver, for
State in 2 or 3 sentences what you are going to research, design, creat out in "problem definition". Then illustrate this assignment by indicatin nstance: a product, a product-service combination, a strategy illustrate	g what kind of solution you expect and ed through product or product-service co	or aim to deliver, for
State in 2 or 3 sentences what you are going to research, design, creat out in "problem definition". Then illustrate this assignment by indicatin nstance: a product, a product-service combination, a strategy illustrate	g what kind of solution you expect and ed through product or product-service co	or aim to deliver, for
ASSIGNMENT ** State in 2 or 3 sentences what you are going to research, design, creat out in "problem definition". Then illustrate this assignment by indicatin instance: a product, a product-service combination, a strategy illustrate case of a Specialisation and/or Annotation, make sure the assignment is assessed to a specialisation and a strategy illustrate case of a Specialisation and a strategy illustrate ca	g what kind of solution you expect and did through product or product-service correflects this/these.	/ or aim to deliver, for

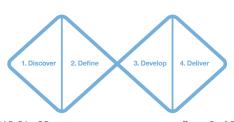


#### **PLANNING AND APPROACH \*\***

Include a Gantt Chart (replace the example below - more examples can be found in Manual 2) that shows the different phases of you project, deliverables you have in mind, meetings, and how you plan to spend your time. Please note that all activities should fit within the given net time of 30 EC = 20 full time weeks or 100 working days, and your planning should include a kick-off meeting, mid-term meeting, green light meeting and graduation ceremony. Illustrate your Gantt Chart by, for instance, explaining your approach, and please indicate periods of part-time activities and/or periods of not spending time on your graduation project, if any, for instance because of holidays or parallel activities.

start date \_\_\_\_\_ end date





IDE TU Delft - E&SA Department /// Graduation project brief & study overview /// 2018-01 v30

Page 6 of 7

Initials & Name \_\_\_\_\_

Student number \_\_

Title of Project \_\_\_



**MOTIVATION AND PERSONAL AMBITIONS FINAL COMMENTS** 

IDE TU Delft - E&SA Department /// Graduation project b	orief & study overview /// 2018-01 v30	Page 7 of 7
Initials & Name	Student number	
Title of Project		